CASL Executive Summary for the College of Arts & Humanities' Graduate Programs AY13

Complete reports available for review at http://www.eiu.edu/~assess/assessdata.php

Department	Graduate Learning	Dept. Plans'	Dept. Plans'	Dept. Plans'	Dept. Plans'	Dept. Plans'
	Goals Adopted	Learning Objectives ¹	Assessment Measures	Expectations	Results	Feedback Loop
Rating Scale	4 goals ²	Levels 1-3:	Levels 1-3:	Levels 1-3:	Levels 1-3:	Levels 1-3:
		3 is most	3 is most	3 is most	3 is most	3 is most
		mature	mature	mature	mature	mature
Art	Knowledge, CT,	Level 2	Level 2-3	Level 2	Level 2-3	Level 2-3
	Communication,					
	Scholarship					
Communication	Knowledge, CT,	Level 3	Level 2	Level 3	Level 2-3	Level 2-3
Studies	Communication,					
	Scholarship					
English	Knowledge, CT,	Level 3	Level 3	Level 3	Level 3	Level 3
	Communication,					
	Scholarship					
History—M.A. or	Knowledge, CT,	M.A Level	M.ALevel 2-	M.A.—Level 2	MALevel 2-	M.A.—Level 3
M.A. His. Admin.	Communication,	3	3	HA—Level 3	3	HA—Level 3
	Scholarship	M.A. HA –	HA—Level 2-3		HA—Level	
		Level 3			2-3	
Music	Knowledge, CT,	Level 3	Level 2-3	Level 2-3	Level 2	Level 3
	Communication,					
	Scholarship					
	100% Knowledge	17% Level 2	83% Level 2	50% Level 2	83% Level 2	17% Level 2
College Average	100% CT & PS	83% Level 3	17% Level 3	50% Level 3	17% Level 3	83% Level 3
	100% Communication					
	100% Scholarship					
	100% Knowledge	7% Level 2	48% Level 2	7% Level 1	3% Level 1	24% Level 2
University Average	97% CT & PS	93% Level 3	52% Level 3	38% Level 2	62% Level 2	76% Level 3
	100% Communication			55% Level 3	34% Level 3	
	100% Scholarship					

_

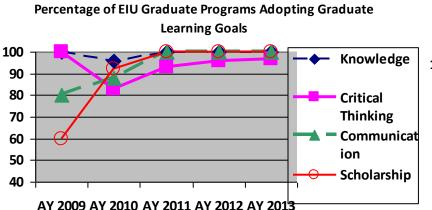
¹ Levels refer to all plans in the department submitted by July 9, 2013 unless otherwise designated and reference the primary trait analysis for departmental assessment.

² The graduate learning goals include: a depth of content knowledge, critical thinking and problem solving, advanced scholarship through research or creative activity, and oral and written communication skills.

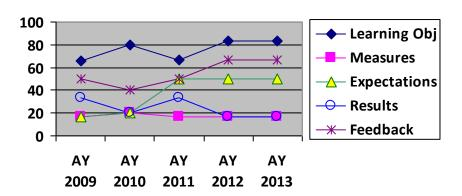
2009-2012 Graduate Programs in the College Arts & Humanities' Trends

Complete reports available at http://www.eiu.edu/~assess/assessdata.php

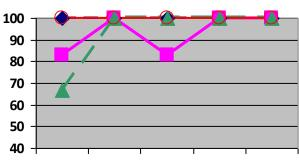
	AY 2009	AY 2010	AY 2011	AY 2012	AY 2013
Art	3	4	4	4	4
Communication Studies	2	No Report	3	4	4
English	4	4	4	4	4
History—M.A.	4	4	4	4	4
History— M.A. His. Admin.	4	4	4	4	4
Music	4	4	4	4	4



Percentage of Aspects of A&H Graduate Program Assessment Plans Rated as 3 (Mature)



Percentage of A&H Graduate Programs Adopting Graduate Learning Goals



- All A&H graduate programs are assessing all 4 graduate learning goals for the 2nd year in a row.
- 2005 NCA visitors stated that the departmental assessment plans appear uneven in their collection and use of relevant data to support student learning. Self-study for 2015 NCA visit will begin in 2012.
 - EIU Graduate Programs Summer 2006 48% were at level 3 with objectives, 24% with measures, 17% with expectations, 3% with results, 21% with the feedback loop
 - EIU Graduate Programs Summer 2013- 83% were at level 3 with objectives, 17% with measures, 50% with expectations,17% with results, 67% with the feedback loop
- Components of all plans in A&H rated as a 2 or 3, however A&H grad programs are behind university average for percentage at level 3 (mature plans) for objectives, measures, results and feedback.
- Plans cannot reach a level three designation in measures until they use both direct and indirect measures and employ multiple measures of assessment. Reaching level three for results takes time; programs must display several years of collection and analysis of data and use data for program improvement in order to reach level 3 for the results section of the plan.