CASL Executive Summary for the College of Arts & Humanities' Graduate Programs AY12

Complete reports available for review at http://www.eiu.edu/~assess/assessdata.php

| Department | Graduate Learning | Dept. Plans' | Dept. Plans' | Dept. Plans' | Dept. Plans' | Dept. Plans' |
|---------------------------|----------------------|-------------------------------------|------------------------|--------------|--------------|---------------|
| | Goals Adopted | Learning Objectives ¹ | Assessment Measures | Expectations | Results | Feedback Loop |
| Rating Scale | 4 goals ² | Levels 1-3: | Levels 1-3: | Levels 1-3: | Levels 1-3: | Levels 1-3: |
| | | 3 is most | 3 is most | 3 is most | 3 is most | 3 is most |
| | | mature | mature | mature | mature | mature |
| Art | Knowledge, CT, | Level 2 | Level 2-3 | Level 2 | Level 2-3 | Level 2-3 |
| | Communication, | | | | | |
| | Scholarship | | | | | |
| Communication | Knowledge, CT, | Level 3 | Level 2 | Level 3 | Level 2-3 | Level 2-3 |
| Studies | Communication, | | | | | |
| | Scholarship | | | | | |
| English ³ | Knowledge, CT, | Level 3 | Level 3 | Level 3 | Level 3 | Level 3 |
| | Communication, | | | | | |
| | Scholarship | | | | | |
| History—M.A. or | Knowledge, CT, | M.A Level | M.ALevel 2- | M.A.—Level 2 | MALevel 2- | M.A.—Level 3 |
| M.A. His. Admin. | Communication, | 3 | 3 | HA—Level 3 | 3 | HA—Level 3 |
| | Scholarship | M.A. HA – | HA—Level 2-3 | | HA—Level | |
| | | Level 3 | | | 2-3 | |
| Music | Knowledge, CT, | Level 3 | Level 2-3 | Level 2 | Level 2 | Level 3 |
| | Communication, | | | | | |
| | Scholarship | | | | | |
| | | | | | | |
| | 100% Knowledge | 17% Level 2 | 83% Level 2 | 50% Level 2 | 83% Level 2 | 33% Level 2 |
| College Average | 100% CT & PS | 83% Level 3 | 17% Level 3 | 50% Level 3 | 17% Level 3 | 67% Level 3 |
| | 100% Communication | | | | | |
| | 100% Scholarship | | | | | |
| | 100% Knowledge | 11% Level 2 | 4% Level 1 | 7% Level 1 | 4% Level 1 | 29% Level 2 |
| University Average | 96% CT & PS | 89% Level 3 | 36% Level 2 | 29% Level 2 | 54% Level 2 | 71% Level 3 |
| | 100% Communication | | 61% Level 3 | 64% Level 3 | 43% Level 3 | |
| | 100% Scholarship | | | | | |

1

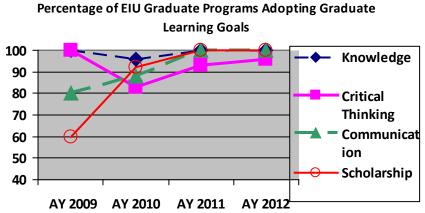
¹ Levels refer to all plans in the department submitted by July 15, 2012 unless otherwise designated and reference the primary trait analysis for departmental assessment.

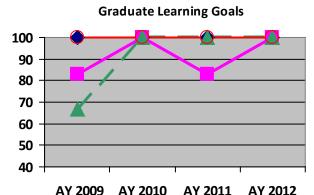
² The graduate learning goals include: a depth of content knowledge, critical thinking and problem solving, advanced scholarship through research or creative activity, and oral and written communication skills.

³ The graduate program in English had a mature assessment program last year with all Level 3s, they were not required to submit a report this year (information from 2011 report)

2009-2012 Graduate Programs in the College Arts & Humanities' Trends

Complete reports available at http://www.eiu.edu/~assess/assessdata.php

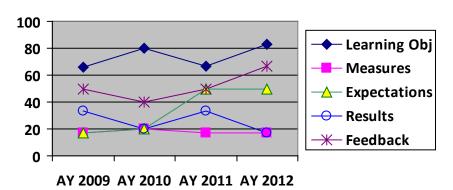




Percentage of A&H Graduate Programs Adopting

| | AY 2009 | AY 2010 | AY 2011 | AY 201 |
|------------------------------|------------|--------------|------------|-----------|
| Art | 3 | 4 | 4 | 4 |
| Communication Studies | 2 | No Report | 3 | 4 |
| English | 4 | 4 | 4 | 4 |
| History—M.A. | 4 | 4 | 4 | 4 |
| History— M.A. His. Admin. | 4 | 4 | 4 | 4 |
| Music | 4 | 4 | 4 | 4 |

Percentage of Aspects of A&H Graduate Program Assessment Plans Rated as 3 (Mature)



- All A&H graduate programs are assessing all 4 graduate learning goals
 2005 NCA visitors stated that the departmental assessment plans appear uneven in
 - their collection and use of relevant data to support student learning. Self-study for 2015 NCA visit will begin in 2012
 - EIU Graduate Programs Summer 2006 48% were at level 3 with objectives, 24% with measures, 17% with expectations, 3% with results, 21% with the feedback loop
 - EIU Graduate Programs Summer 2011- 86% were at level 3 with objectives, 50% with measures, 54% with expectations,46% with results, 68% with the feedback loop
- Components of all plans in A&H rated as a 2 or 3, however A&H grad programs behind university average for percentage at level 3 (mature plans) for objectives, measures, results and feedback
- Plans cannot reach a level three designation in measures until they use both direct and indirect measures and employ multiple measures of assessment. Reaching level three for results takes time; programs must display several years of collection and analysis of data and use data for program improvement in order to reach level 3 for the results section of the plan