

Preparing For Session 1

Prepare BASICS Feedback Generator

Create folder for student that includes:

- Standard Drinks Handout
- Heaviest Drinking Occasion Worksheet
- 4-Week Follow-back Worksheet
- Self-Monitoring Card (optional)



APPLIED PREVENTION & intervention STRATEGIES



Session 1: Objectives

- Assess Behavioral History:
 - Mental Health,
 - · Physical Health,
 - Family History of Substance Abuse,
 - Personal Alcohol Use, and
 - Other Health Behaviors.
- Identify Alcohol Use Disorder
- Rapport Building
- Getting an Initial Commitment



APPLIED PREVENTION & intervention STRATEGIES



Session 1: What is Measured

During Session:	Feedback Questionnaire:
Mental Health History	Short- and Long-Term Goals
History of Conduct Disorder	Family History
Family History	4-Week Follow-Back: Alcohol
Episodic Drinking Pattern	AUDIT
Symptoms of Alcohol Use Disorder	Alcohol-Related Consequences
4-Week Follow-Back: Alcohol	Other Substance Use
	Protective Strategies
	Alcohol Outcome Expectancies
	Readiness to Change
	Roadblocks to Change



© APPLIED PREVENTION & intervention STRATEGIES

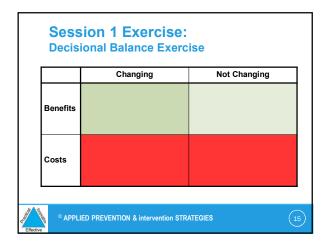


	Session 1: Clinical Goals	
	Building rapport with the student;	
	 Orienting the student to the purpose and structure of the meetings; 	
	 Gaining an initial commitment from the student to participate in the intervention. 	
	Two important points of emphasis:	
	 The student gets to decide whether he or she wants to change or even wants to consider changing, and The decision about what to do with the information provided 	
	belongs entirely to the student.	
Effective	© APPLIED PREVENTION & intervention STRATEGIES	7
	Session 1 Exercise:	
	Standard Drinks	
Effective	© APPLIED PREVENTION & intervention STRATEGIES	
Ellective		
	Session 1 Education: Standard Drinks	
	Standard Diffins	

Session 1 Measure: Typical Drinking Pattern STEADY PATTERN CHART: If the client drinks at least once per week complete this Chart, and summarize data. For each time period enter amount consumed in standard drinks. Time of Day Sun Mon Tues Wed Thurs Fri Sat Afternoon: Evening: Daily Totals: **Session 1 Measure: Episodic Pattern Chart** Episodic Pattern Chart (Periodic and Combination Pattern Drinking) QUANTITY/FREQUENCY OF EPISODIC DRINKING: Multiply Quantity (SDs per apisode) by Frequency (e episode type SDs is the number of ources multiplied by percentage of alcohol multiplied by two (# oz. X % alcohol X 2) BAC is the blood alcohol concentration (WeightteavSDs/hours EPISODE TYPE ONE: Brief description of episode: **Session 1 Measure: Heaviest Drinking Occasion** Heaviest Drinking Occasion. Think back over the last two weeks of the occasion when you had the most to drink. Brief description of episode: Type(s) of beverage consumed: Number of standard Amount of time in drinks consumed: episode (hours): Number of times in past 3 months this type of episode occurs:

	Session 1 Exercise: Positive and Negative Outcomes	
Effective	© APPLIED PREVENTION & intervention STRATEGIES	(13)

Positive Outcome Social Enhancement: Social Enhancement: Research indicates that a few drinks can increase sociability. The major cause that alcohol makes you more talkative. Stress Reduction: Research indicates that a few drinks can reduce tension and stress, and that further alcohol consumption does not reduce stress further. Maintenance of Sexual Pleasure: Jos and increases quickly, often resulting in sexual dysfunction at BALs > .18. Sharper Cognitive Abilities: Drinking to intoxication impairs concentration and memory for up to 72 hours.



Session 1 Exercise: Decisional Balance Exercise

	Changing	Not Changing	
Benefits	Increased control over my life Support from family and friends Decreased school problems Improved health & finances	More relaxed More fun at parties Don't have to think about my problems	
Costs	Increased stress/anxiety Feel more depressed Increased boredom Sleeping problems	Disapproval from friends/family Money problems Damage close relationships Increased health risks	



APPLIED PREVENTION & intervention STRATEGIES

16

Session 1:Getting a Commitment

- What type of commitment are you looking for?
- What if the student is not committed to the process?



APPLIED PREVENTION & intervention STRATEGIES

(17

Session 1: Concluding Session

- Schedule Next Meeting
- Give Student BASICS Feedback Generator
- Provide the Student a copy of:
 - Standard Drinks Handout
 - Heaviest Drinking Occasion Worksheet
 - 4-Week Follow-back Worksheet
 - Self-Monitoring Card (optional)
- Ask if they have any questions
- Thank them for attending



© APPLIED PREVENTION & intervention STRATEGIE

(18)

Immediately After Session 1

- Review and cleanup notes
- Summarize where the student is at:
 - Stage of Change
 - Resistance
 - Change-Talk
 - Level of Commitment
- Note some things that you might talk about during the next session



APPLIED PREVENTION & intervention STRATEGIES



Preparing for Session 2 Review of Survey and Feedback Report

- Student Completes and Returns Survey
- Review Survey
- Print Copies of Personalized Feedback Report (PFR)
- Review PFR:
 - Make notes on things that you might want to talk about
 - Seek feedback from others if necessary



APPLIED PREVENTION & intervention STRATEGIES



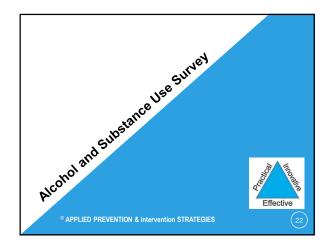
Preparing for Session 2 Prepare Student Folder


- Two copies of PFR
- Copy for Educational Handouts
 - Estimating Blood Alcohol Level
 - Alcohol Expectancies
 - Bi-Phasic Response
 - Tolerance
 - Protective Behaviors Checklist
- BAL Chart



© APPLIED PREVENTION & intervention STRATEGIE







Session 2: Objectives

The overarching goal to in increase motivation and skills for change by:

- Providing students personalized feedback,
- Comparing student's drinking quantity and frequency to a normative sample, and
- Reviewing individual risk factors,
- Debunking myths and increasing knowledge about alcohol and its effects,
- Offering strategies to reduce current and future risks, and
- Problem solving potential barriers to change.



© APPLIED PREVENTION & intervention STRATEGIES



Session 2: Process and Approach

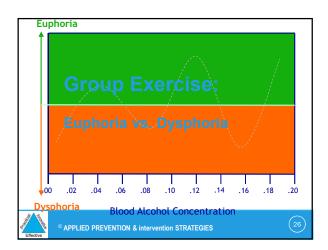
- Orienting, reestablishing rapport, and strengthening commitment to change
- Stay in MI mode when providing feedback and advice:
 - Avoid "shoulds"
 - Take a pragmatic realist stance.
 - Motivation and insight not necessarily required for behavior change.
 - Get specific commitments for behavioral action steps when possible.


Quantum" Change can Occur!




© APPLIED PREVENTION & intervention STRATEGIES









Motivational Interviewing Treatment Integrity

A behavioral coding system that allows you to determine how well the practitioner is using motivational interviewing.

There are two components to the MITI

- Global Scores: Require coder to assign a single number from a five-point scale to characterize the entire interaction
- Behavioral Counts Requires coder to tally instances of particular interviewer behaviors from the beginning of the segment being reviewed until the end.



APPLIED PREVENTION & intervention STRATEGIES



List of MITI Codes

- EVOCATION (Global rating of evocation)
- COLLABORATION (Global rating of collaboration)
- AUTONOMY/SUPPORT (Global rating of Autonomy/Support)
- DIRECTION (Global rating of direction)
- EMPATHY (Global rating of empathy)
- SPIRIT (Global rating of MI Spirit; Average of Evocation, Collaboration, Autonomy/Support)
- GI (Giving Information)
- MiA (MI Adherent)
- MiNa (MI Non-adherent)
- OQ (Open Question)
 CQ (Closed Question)
- Rs (Reflection simple)
 Rc (Reflection complex)



APPLIED PREVENTION & intervention STRATEGIES



"Proficiency" in MI (Miller, 2000)

- Talking less than the client does.
- Reflecting twice per each question asked of client
- Using mainly complex reflections (e.g., paraphrases, summaries)
- Using predominantly open-ended questions
- Avoiding practitioner behaviors that push client beyond current level of readiness (e.g., warning, confronting, unwelcome advice)



APPLIED PREVENTION & intervention STRATEGIES



Evaluation

- Pre-"Incident"
- Pre-Intervention
- Post-Intervention
- 30/60/90-Day Follow-up



APPLIED PREVENTION & intervention STRATEGIE



Steven W. Clarke, Ph.D.

Founder, Lead Consultant sclarke135@gmail.com • 540-267-5466

AppliedPreventionStrategies.com



© APPLIED PREVENTION & intervention STRATEGIE

